Clarius®



PRODUCT CODES

IS-8-P Small Clarius PLUS POE Infra-Red Illuminator 850nm IS-9-P Small Clarius PLUS POE Infra-Red Illuminator 940nm

FEATURES

IR illuminator designed to provide dedicated lighting for IP cameras via PoE (Power Over Ethernet)

IEEE802af Compliant

Latest Dual Core® SMT LED technology

Elliptical beam profiles

Distances up to 101m (332')

Angle 10°, 20°, 30°, 60°, 80° & 95°

850nm or 940nm wavelengths

5 year warranty

IP66 weather proof rating

Built-in photocell IR on/off

Photocell following contact

Telemetry & camera day/night remote switching

CleanLITE® self cleaning lens coating technology

Advanced LED optics

High quality anodised aluminium heatsink

Pressure equalisation vent

Small Po£ IR L£D Illuminator

The Clarius® Plus range of high performance Infra-Red LED illuminators are designed to provide class leading performance, long life and ultra low maintenance.

Incorporating the latest surface mount Dual Care® LED's with enhanced optical output and outstanding reliability, they deliver excellent night-time images.

Each unit is fitted with integrated control circuitry to carefully control LED output, delivering consistent illumination and projected working life in excess of 10 years.

The Clarius® Plus range of illuminators includes a new interchangeable lens diffuser system; which allows the user to quickly and easily alter the angle of illumination. Elliptical beam profiles allow more light to be delivered where it is needed, allowing both longer distances and minimising light wastage. The system also helps to prevent overexposure of foreground objects.

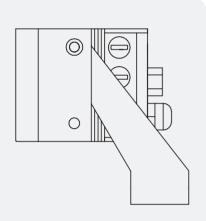
As standard the illuminator includes interchangeable lensing to deliver 10° circular, 20°, 30°, 60°, 80° and 95° elliptical beam profiles.

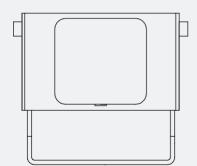


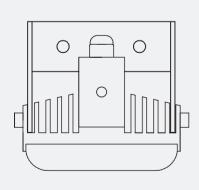


Product Code	Wavelength	Angle	Distance		FOV	
IS-8-P	850nm	10° - Circular 20° - Elliptical 30° - Elliptical 60° - Elliptical 80° - Elliptical 95° - Elliptical	101m 69m 51m 32m 23m 16m	332' 226' 166' 106' 75' 53'	18m 24m 27m 37m 39m 35m	58' 80' 89' 122' 127' 115'
IS-9-P	940nm	10° - Circular 20° - Elliptical 30° - Elliptical 60° - Elliptical 80° - Elliptical 95° - Elliptical	62m 37m 30m 18m 14m 9m	204' 121' 98' 60' 45' 30'	11m 13m 16m 21m 23m 20m	36' 43' 53' 70' 76' 66'

TECHNICAL SPECIFICATIONS







GENERAL

Front Window

High Efficiency Surface Mount High Power Dual

Core® LED's With Advanced Current Limited

Integral Control Circuitry

Construction Robust High Quality Aluminium Extrusion

Polycarbonate High Transmission Protective (Vandal

Proof) IR Filter with CleanLITE® Technology

Black Anodised

Power Cable Interface Connector 3m (9ft) with waterproof RJ45 connector

Photocell Following Contact & Remote Telemetry

Input

Prevents Thermal Expansion & Pressure Cycling

Adjustable 20 - 70 Lux Photocell Adjustable 10% - 100% **Operating Temperature** -50° to 50°C (-58° to 122°F)

Weight 750g (1.65lbs)

Powder Coated Stainless Steel Wall Mount 68 x 110 x 78mm (2.68" x 4.33" x 3.07")

ELECTRICAL

IEEE802af Compliant Interface, Power Classification

(Class 0)

12W Consumption

WAVELENGTH

850nm (Semi Covert). Faint Red Glow Only

CERTIFICATION

EN60598:2004 Electrical Safety

EN60825-1 Laser Eye Safety IP66 In Accordance With EN60529;1992 EN61000, FCC Part 15. 107 15. 108 Class B

WEEE Waste Electrical & Electronic Equipment European

Directive 202/96/EC

Restriction Of Hazardous Substance European

Directive 202/95/EC

